

MARKETING MATERIAL

UBAM - BIODIVERSITY RESTORATION

Class KC GBP (capitalisation share)

Factsheet | February 2024

FUND CHARACTERISTICS

| Legal form | UBAM is a Luxembourg SICAV (UCITS, Part I of the Luxembourg law of 17/12/2010) |
|---------------------|---|
| Fund domicile | LUXEMBOURG |
| SFDR Classification | Art. 9 |
| Currency | GBP |
| NAV | 89.29 |
| Fund's AUM | USD 53.43 mio |
| Track record since | 05 November 2021 |
| Minimum investment | - |
| Subscription | Daily |
| Redemption | Daily |
| Price publication | www.ubp.com |
| Management fee | 0.55 % |
| Number of holdings | 48 |
| ISIN | LU2351028977 |
| Telekurs | 111993456 |
| Bloomberg ticker | UBUBRKC LX |

SPECIFIC RISKS

Counterparty risk, currency risk, emerging markets risk, ESG and sustainability risk, liquidity risk

Further information on the fund's potential risks can be found in the prospectus or in the Key Investor Information Documents or Key Information Documents available on www.ubp.com. Any capital invested may be at risk and investors may not get back some or all of their original capital.

| | Fund | Index |
|-------------------|------|-------|
| ESG Quality Score | 7.70 | |
| Environmental | 5.86 | |
| Social | 5.71 | |
| Governance | 6.73 | |
| | | |

Weighted Average Carbon Intensity* 151.15 Source: @2022 MSCI ESG Research LLC - Reproduced by permission. The MSCI methodology, used to calculate the ESG quality score, was changed in April 2019. *(tons C02e/\$M Sales)

ABOUT THE FUND

The Fund seeks to grow capital and generate income primarily by investing in worldwide equities, including emerging countries. The Fund is actively managed and relatively concentrated (typically under 50 names names) with low turn-over.

The Fund will invest primarily in biodiversity fixers (companies which through their revenues are reducing biodiversity loss) and value chainchain champion companies (companies which are not necessarily traditional impact companies, but have huge supply chains and are taking this responsibility seriously).

The investment strategy relies on external ESG ratings, as well as internal analysis.

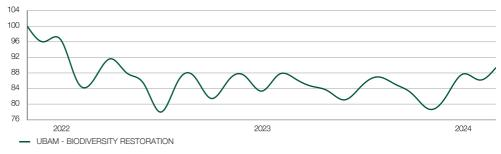
The construction of the universe is driven by positive inclusion, rather than exclusion. The Investment Manager builds a universe through adherence to the intensity of biodiversity contribution "B-IMAP" system and positive ESG credentials. The Investment Manager performs a negative screening, based on the exclusion list and ESG profile to filter the investment universe. Impact and ESG credentials are fully integrated into decision making regarding the purchase, sale and position-sizing of underlying holdings. The 'B-IMAP' score in combination with ESG and financial analysis will determine the size of the positions in the portfolio. The Fund mav invest up to:

- 100% of its net assets in Small and Mid-Capitalization with a minimum

market capitalization of EUR 150 million.

- 20% of its net assets in fixed income and money market instruments.

PERFORMANCE EVOLUTION GBP (NET OF FEES)

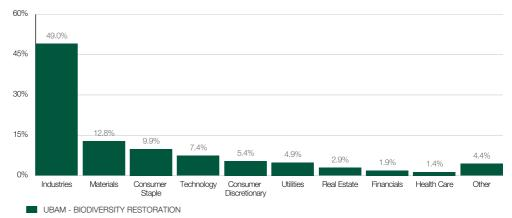


Performance over 10 years or since inception. Source of data: UBP. Exchange rate fluctuations can have a positive or a negative impact on performance. Past performance is not a reliable indicator of future results. The value of investments can fall as well as rise.

| PERFORMANCE HISTORY GBF | (NET O | F FEES) | | | | | |
|---------------------------------|------------------|----------|--------|----------|---------|----------|--------------------|
| | February 2024 | YTD | 2023 | 2022 | 2021 | | |
| UBAM - BIODIVERSITY RESTORATION | 3.62 % | 1.81 % | 5.24 % | -13.66 % | -3.49 % | | |
| | 3 months | 6 months | 1 year | 3 years | 5 years | 10 Years | Since inception |
| UBAM - BIODIVERSITY RESTORATION | 9.26 % | 4.97 % | 3.02 % | | | | -10.71 % |

Since launch. Source of data: UBP. Exchange rate fluctuations can have a positive or a negative impact on performance. Past performance is not a reliable indicator of future results. The value of investments can fall as well as rise. Past performance figures are stated in the currency of the share class and calculated with dividends reinvested; they are free of ongoing charges. The calculation does not take into account sales commissions and other fees, taxes and applicable costs to be paid by the investor. For example, with an investment of EUR 100, the actual investment would amount to EUR 99 in the case of an entrance fee of 1%. At investor level, additional costs may also be incurred (e. g. front-end load or custody fee charged by the financial intermediary).



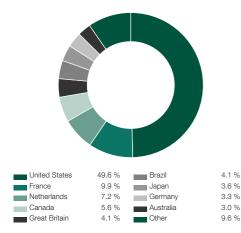


Source of data: UBP

Please see important information at the end of this document. / Source of the data: UBP UBP PRODUCT INFORMATION | UBPFUNDS@UBP.CH | 96-98 RUE DU RHÔNE | CH-1211 GENEVA 1 | WWW.UBP.COM

UBAM - BIODIVERSITY RESTORATION

COUNTRY BREAKDOWN



MAIN HOLDINGS

| Asset | Sector | Fund weight |
|-------------------------------|------------------------|---------------------|
| XYLEM INC | Industrials | 4.4% |
| TRANE TECHNOLOGIES PLC | Industrials | 3.9% |
| ARCADIS NV | Industrials | 3.8% |
| ADVANCED DRAINAGE SYSTEMS INC | Industrials | 3.7% |
| TETRA TECH INC | Industrials | 3.5% |
| CLEAN HARBORS INC | Industrials | 3.3% |
| STANTEC INC | Industrials | 3.3% |
| BADGER METER INC | Information Technology | 3.1% |
| SPROUTS FARMERS MARKET INC | Consumer Staples | 3.1% |
| AUTODESK INC | Information Technology | 3.1% |
| | | Source of data: UBP |

PORTFOLIO COMPOSITION - MONTHLY EVOLUTION

| | February | January | December | November | October |
|--------------------------------|----------|---------|----------|----------|---------|
| Weight of the top ten holdings | 35.11 % | 34.22 % | 33.79 % | 35.04 % | 38.47 % |
| Number of holdings | 48 | 49 | 49 | 48 | 49 |
| Large caps (> USD 10 billion) | 42.19 % | 38.45 % | 38.77 % | 35.02 % | 35.09 % |
| Mid caps (USD 2-10 billion) | 46.09 % | 48.73 % | 47.48 % | 50.78 % | 52.03 % |
| Small caps (< USD 2 billion) | 11.72 % | 12.82 % | 13.75 % | 14.20 % | 12.87 % |
| | | | | | |

ADMINISTRATION

Management Company

UBP Asset Management (Europe) S.A., 287-289, route d'Arlon, L-1150 Luxembourg

General distributor, Swiss representative and Swiss paying agent

Source of data: UBF

Union Bancaire Privée, UBP SA, 96-98 rue du Rhône, CH-1211 Geneva 1

Administrative agent, registrar and transfer agent CACEIS Bank Luxembourg Branch, 5, allée Scheffer, L-2520 Luxemboura

Custodian bank

BNP Paribas S.A. Luxembourg Branch 60 avenue J.F. Kennedy, L-1855 Luxembourg

Auditor

Deloitte Audit S.à.r.l, 20 Boulevard de Kockelscheuer, L-1821 Luxembourg

Legal form

UBAM is a Luxembourg SICAV (UCITS, Part I of the Luxembourg law of 17/12/2010)

REGISTRATION AND DOCUMENTATION

Countries where Distribution is Authorised

Depending on the country, certain share classes may or may not be registered for public distribution. The registered share classes are recorded in a Key Investor Information Document (KIID). Investors are invited to inform themselves about the registered share classes or to request copies of the relevant KIIDs from the fund's headquarters, the general distributor (Union Bancaire Privée, UBP SA, Geneva), or from the local representative for their country.

| Registered Office | UBP Asset Management (Europe) S.A., 287-289, route d'Arlon, L-1150 Luxembourg |
|-------------------|---|
| Representatives | |
| Austria | Erste Bank der Österreichischen Sparkassen AG, 21 Graben, A-1010 Wien |
| Belgium | Caceis Belgium Fund Administration Service & Technology Network Belgium, Avenue du Port 86 C, b320, B-1000 Bruxelles |
| France | Caceis Bank, 1-3, Place Valhubert, F-75206 Paris Cedex 13 |
| Italy | State Street Bank S.p.A., con sede legale in Via Ferrante Aporti, 10, 20125 Milano Allfunds Bank S.A., via Santa Margherita 7, I-20121 Milano BNP Paribas Securities Services, Succursale di Milano, con sede in Milano, Piazza Lina Bo Bardi, 3 |
| Portugal | BEST - Banco Electronico de Serviço Total S.A., Praça Marquês de Pompal, no. 3 - 3° 1250 - 161 Lisboa |
| Singapore | Union Bancaire Privee, UBP SA, Singapore Branch, Level 24, One Raffles Quay, South Tower, Singapore 048583 |
| Spain | Allfunds Banks S.a., 57 Nuria, E-28034 Madrid UBP Gestion Institutional S.A., Avenida Diagonal 520 2°, 2a-B, E-08006 Barcelona |
| Sweden | Skandinaviska Enskilda Banken AB (PUBL) ("SEB"), 106 40 Stockholm |
| Switzerland | Union Bancaire Privée, UBP SA, 96-98 rue du Rhône, CH-1211 Genève 1 |
| United Kingdom | Union Bancaire Privée, 26-37 Seymour Mews, London, W1H 6BN |
| OTHER COUNTRIES | |
| | |

reference index or comparison index.

GLOSSARY

Benchmark

Index used as basis for measuring the performance of an investment fund. Also called

THIS IS A MARKETING DOCUMENT. It reflects the opinion of Union Bancaire Privée, UBP SA or any entity of the UBP Group (hereinafter "UBP") as of the date of issue. It is not intended for distribution, publication, or use in any jurisdiction where such distribution, publication, or use would be unlawful, nor is it directed at any person or entity at which it would be unlawful to direct such a document.

This document has been made on a best-effort basis, is furnished for information purposes only and does not constitute an offer or a recommendation to purchase or sell any security, unless In a document has been made on a best-effort basis, is furnished for information purposes only and does not constitute an offer or a recommendation to purchase or sell any security, unless otherwise provided for in the present disclaimer. The opinions herein do not take into account individual investors' circumstances, objectives, or needs. Each investor must make his own independent decisions regarding any securities or financial instruments mentioned herein. Before entering into any transaction, each investor is urged to consider the suitability of the transaction in relation to his particular circumstances and to independently review, with professional advisors as necessary, the specific risks incurred, in particular at financial, regulatory and tax levels. The information and analysis contained herein has been based on sources believed to be reliable. However, UBP does not guarantee its timelines, accuracy, or completeness, nor does it accept any liability for any loss or damage resulting from its use. All information and opinions are subject to change without notice. **PAST PERFORMANCE IS NO GUARANTEE OF CURRENT OR FUTURE RETURNS.** This document has not been produced by UBP's financial analysts and is not to be considered as financial research. The investments mentioned herein may be subject to risks that are difficult to quantify and to integrate into the valuation of investments. The present document constitutes neither an offer or a solicitation to subscribe for shares in the fund(s) or sub-fund(s) mentioned, in any jurisdiction where such an offer or solicitation would not be authorised, or to any person to whom it would be unlawful to make such an offer or solicitation. It does not replace the prospectus or any other legal documents that can be obtained free of charge from the registered office of the funds.

Any subscriptions not based on the fund's latest prospectus, KIID or annual or semi-annual reports shall not be acceptable. This document is confidential and intended only for the use of the The Swiss representative and paying agent is Union Bancaire Privée, UBP SA, 96-98, rue du Rhône, P.O. Box 1320, 1211 Geneva 1, Switzerland (UBP). The prospectus, articles of association, KIID and annual and semi-annual reports may be obtained free of charge from UBP as well as from UBP Asset Management (Europe) SA, 287-289 route d'Arlon, 1150 Luxembourg, Grand Duchy of Luxembourg.

and regulated by the Financial Conduct Authority (FCA).

Source of data: UBF